SORing to Summer School Success

Assessment



For Students Completing 2nd - 12th Grade in Spring 2022

Summer School Surveys: Quick Start Guide

For Students Completing 2nd - 12th **Grade in Spring 2022**

We highly recommend that you utilize the Grouping Matrix to score student responses, understand which level of Summer School instruction to use, and track progress.

Assessments included in this packet:

Two parallel, equally difficult versions of the Summer School Survey:

Pre-Assessment (PRE)

POST Post-Assessment (POST)

the Grouping Matrix. >>>>

Click here for

free access to

- Determine which level of Summer School instruction is needed


- Obtain baseline data prior to Summer School instruction

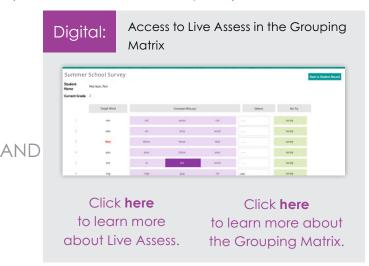
- Determine growth made after Summer School instruction is completed

Click here to watch a quick tutorial video on the **Summer School Assessments.**


Below are the materials you will need. Paper and digital options are available.

TEACHER RECORDING FORMS (Choose one of these two options):





STUDENT PAGES (PROMPTS) (Choose one of these two options):





Student	Grade
Examiner	Date

			Misread: Record Exact Responses
cvc	1	tag	
	2	bin	
	3	pod	
	4	gut	
	5	vet	
	6	such	
Digraphs & Short Vowels	7	wish	
	8	rack	
	9	quiz	
	10	thus	
	11	mist	
els Se	12	scan	
Blends & Short Vowels	13	trap	
Sho	14	bend	
	15	glum	

Set 1 Words Read Correctly: /20

	16 - 24	left	on	was the rack
Sentences			trench	was
	_		music	was

Set 2 Words Read Correctly: /14

	35 dis-tract
ords	36 mis-match
oic W	37 in-vest-ment
Multisyllabic Words	38 ban-jo
Wolf	39 pro-tect
	40 mo-men-tum

Set 3 Words Read Correctly: /6

Total Words Read Correctly:	/40

Quick Start Directions:

- 1. Place the Student Page or ePanel screen in front of the student.
- 2. Have a hard copy of the Teacher Recording Form or Live Assess ready to record responses.
- 3. Remind the student that this is not timed and to read with accuracy, not speed.
- 4. Point to the first word and ask the student to read each row from left to right as you record responses:
 - a. If using a paper Teacher Recording Form: Write the student's incorrect responses in the column all the way to the right, then use Live Assess to enter student responses into the **Grouping Matrix.**
 - b. If entering directly into Live Assess: Enter incorrect responses only. If student self-corrects, record incorrect response then click on the target word which will turn red indicating a self-correction. Do not delete incorrect answers after
- a self-correct. 5. To determine the level of Summer School instruction, go to the Instructional Recommendations Report on the
 - **Grouping Matrix** and use the filter "Summer School Pre" to generate refined reports.

_					•	
()	n	cဝ	rv	ati	റ	ne

Check the appropriate boxes

- Reads sound-by-sound, then blends words
- O Possible b/d or b/p reversal
- Quick to guess
- Slow

Words and Sentences to Read

Set 1

tag	bin	pod	gut	vet
such	wish	rack	quiz	thus
mist	scan	trap	bend	glum

Set 2

- 1. Our lunch was left on the new red rack.
- 2. Stan's trench was dug up.
- 3. The music was a bonus.

Set 3

distract	mismatch	investment
banio	protect	momentum

Student	Grade

Examiner_ Date.

A4:	ا .لم ــ		E.,	D	
misre	aa: ı	kecora	EXACT	Respon	ıse

	1	rag	
	2	lid	
CVC	3	dot	
	4	hum	
	5	bet	
	6	rich	
s & vels	7	shop	
Digraphs & Short Vowels	8	tack	
Dig Sho	9	quit	
	10	moth	
	11	dust	
& vels	12	step	
Blends & Short Vowels	13	trip	
B Sho	14	pond	
	15	brag	

/20 **Set 1 Words Read Correctly:**

	16 - 24	is	_ still	shrimp _ on bench
Sentences			brand quit	new
	_		will	abandon

Set 2 Words Read Correctly: /14

Multisyllabic Words	35 fan-tas-tic
	36 doc-u-ment
	37 at-tach
	38 pro-long
	39 re-sult
	40 vol-ca-no

Set 3 Words Read Correctly: /6

Total Words Read Correctly:	/40
-----------------------------	-----

Quick Start Directions:

- 1. Place the Student Page or ePanel screen in front of the student.
- 2. Have a hard copy of the Teacher Recording Form or Live Assess ready to record responses.
- 3. Remind the student that this is not timed and to read with accuracy, not speed.
- 4. Point to the first word and ask the student to read each row from left to right as you record responses:
 - a. If using a paper Teacher Recording Form: Write the student's incorrect responses in the column all the way to the right, and then use Live Assess to enter student responses into the **Grouping Matrix.**
 - b. If entering directly into Live Assess: Enter incorrect responses only. If student self-corrects, record incorrect response, and then click on the target word, which will turn red, indicating a self-correction. Do not delete incorrect answers after a self-correct.
- 5. To determine growth after Summer School instruction has been completed, go to the **Grouping Matrix** and use the Group Progress report. Change the "Phase of Year" to **Summer**. Individual Student Progress reports can also be generated.

0	he	ام	r\/	at	i۸	ne
v	D2	⊂	v	uı	ıu	113

Check the appropriate boxes

- Reads sound-by-sound, then blends words
- O Possible b/d or b/p reversal
- Quick to guess
- Slow

Words and Sentences to Read

Set 1

rag	lid	dot	hum	bet
rich	shop	tack	quit	moth
dust	step	trip	pond	brag

Set 2

- 1. The fresh shrimp is still on the wet bench.
- 2. Chad's brand new laptop quit.
- 3. He will abandon the cabin.

Set 3

fantastic	document	attach
prolong	result	volcano